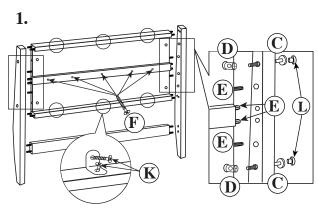
## SW 8093 - F/Q/K



Attach the headboard (P3). headboard rail (P2) and headboard panel (P4) to the headboard post (P1).

You will need to use hardware:

C = 4pcs

D = 4pcs

E = 20pcs L = 4pcs

Attach the headboard support (P10) to the headboard (P3).

You will need to use hardware:

F = 5pcs

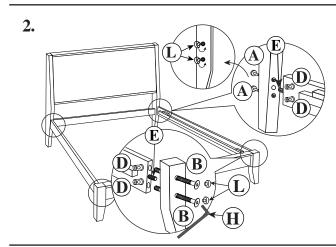
Attach the headboard (P3) to the headboard rail (P2). You will need to use hardware:

K = 12pcs(F)

K = 16pcs (Q/K)

G =6pcs (F)

G =8pcs (Q/K)



Attach the side rail (P5) to the headboard post (P1) using hardware:

A = 4pcs

D = 4pcs

E = 2pcs

L = 4pcs

Attach the side rail (P5) to the footboard (P6)

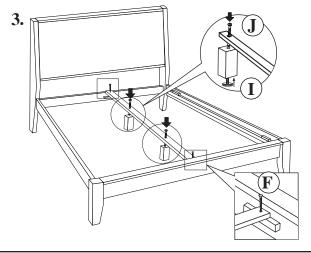
using hardware:

B = 4pcs

D = 4pcs

E = 2pcs

L = 4pcs



Fix the adjuster (I) to the support leg (P8) using hardware:

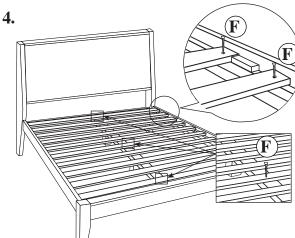
I = 2pcs

Attach the support legs (P8) to the centre rail (P7) using hardware:

J = 2pcs

Attach the centre rail (P7) to the headboard panel (P4) and footboard (P6) using hardware:

F = 2pcs



Lay the slats (P9) between the side rail (P5) using hardware

F = 28pcs(F)

F = 30pcs (Q/K)

Attach the slats (P9) to the centre rail (P7) using hardware:

F = 3pcs

## WARNING!!

- Remove hardware from box and sort by size.
- Please check to see that hardware and parts are present prior start of assembly.
- Please follow attached instruction in the same sequence numbered to ensure fast and easy assembly.
- Do not use this bed if any part is broken, torn or missing.
- The assembly of this product requires two
- Do not use any power tools as this may damage the frame and will invalidate any claim.

## **PART LIST**

P1 Headboard Post = 2pcs

P2	Headboard Rail	=	2pcs
P3	Headboard	=	1pcs
P4	Headboard Panel	=	1pcs
P5	Side Rail	=	2pcs
P6	Footboard	=	1pcs
P7	Centre Rail	=	1pcs
P8 🖺	Support leg	=	2pcs
P9 -	Bed Slats (F) Bed Slats (Q/K)		14pcs 15pcs
P10	Headboard Suppor	t=	1pcs

	P10 Headboard Support= 1pcs					
	HARDWARE LIST					
	A	<u></u>	M6 x 100mm JCBC	4pcs		
	В	<u> </u>	M6 x 90mm JCBC	4pcs		
	C		M6 x 60mm JCBC	4pcs		
	D		BARREL NUT	12pcs		
	E		Ø8 x 35mm WOOD DOWEL	24pcs		
	F	*)	M4 X 25mm SCREW (F) M4 X 25mm SCREW (Q/K)	38pcs 40pcs		
ie ::	G	0	L BRACKET (F) L BRACKET (Q/K)	6pcs 8pcs		
	Н		ALLEN KEY	1pcs		
	I		ADJUSTER	2pcs		
	J	<b></b>	M6 x 50mm JCBC	2pcs		
	K	(a)	M4 X 16mm SCREW (F) M4 X 16mm SCREW (Q/K)	12pcs 16pcs		
	L	$\Box$	WOODEN PLUG	12pcs		